Electric Slab Scissor Lifts CE, UKCA

Genie® GS™-1930 & GS-1932

Specifications

Models	GS-1	930	GS-1	932
Measurements	US	Metric	US	Metric
Working height max indoor ⁽¹⁾	25 ft 3 in	7.85 m	25 ft 3 in	7.85 m
Working height max outdoor ⁽¹⁾	20 ft 8 in	6.47 m	20 ft 8 in	6.47 m
Platform height max indoor	19 ft 3 in	5.85 m	19ft 3 in	5.85 m
Platform height max outdoor	14 ft 8 in	4.47 m	14ft 8 in	4.47 m
B Platform height - stowed	3ft 5in	1.04 m	3 ft 5 in	1.04 m
Platform length - outside	5ft 5in	1.66 m	5ft 5in	1.66 m
Platform length - outside, extended	8ft 5in	2.55 m	8 ft 5 in	2.55 m
Slide-out platform extension deck - length	3 ft	0.91 m	3 ft	0.91 m
Platform width - outside	29.9 in	0.76 m	29.9 in	0.76 m
Guardrail height	3ft 7in	1.10 m	3 ft 7 in	1.10 m
Toeboard height	6 in	15 cm	6 in	15 cm
Machine Height - stowed (folding rails)	7 ft 1 in	2.16 m	7 ft 1 in	2.16 m
Machine Height - stowed (rails lowered)	5 ft 11 in	1.80 m	5 ft 11 in	1.80 m
Length machine - stowed	6ft	1.83 m	6ft	1.83 m
■ Length machine - stowed, extended	8 ft 11 in	2.72 m	8 ft 11 in	2.72 m
(Width	30.2 in	0.77 m	32.2 in	0.82 cm
(1) Wheelbase	4ft 4in	1.32 m	4ft 4in	1.32 m
Ground clearance (center) - pothole guards retracted	3.2 in	8 cm	3.2 in	8 cm
Ground clearance - pothole guards deployed	0.9 in	2.30 cm	0.9 in	2.30 cm

Productivity

1 Toddottvity				
Max. platform occupancy (in/out)	2/1		2/1	
Lift capacity	500 lb	227 kg	500 lb	227 kg
Lift capacity - extension deck extended	250 lb	113 kg	250 lb	113 kg
Max. platform drive height	19ft 3 in	5.85 m	19 ft 3 in	5.85 m
Drive speed - stowed	2.5 mph	4.0 km/h	2.5 mph	4.0 km/h
Drive speed - raised	0.5 mph	0.8 km/h	0.5 mph	0.8 km/h
Gradeability - stowed ⁽²⁾	25 %		25 %	
Turning radius - inside/outside	0/5ft 1 in	0/1.55 m	0/5 ft 1 in	0/1.55 m
Lifting speed - raise/lower	26/22 sec		26/22 sec	
Tilt sensor activation (front to back/side to side)	3°/1.5°		3°/1.5°	
Tires - solid non-marking	12×4.5 in	30.5×11.5cm	12×4.5 in	30.5×11.5cm

Power

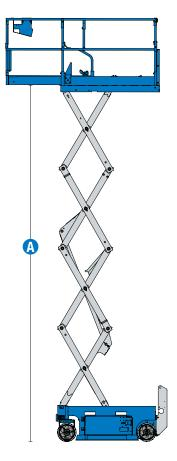
LOMGI				
Power - FLA	24V DC (4>	<6V 225Ah)	24V DC (4>	(6V 225Ah)
Power - Lithium-Ion	24V DC (1>	<24V 90 Ah)	24V DC (1>	(24V 90 Ah)
Hydraulic tank capacity (E-Drive)	1 gal	3.8 L	1 gal	3.8L
Hydraulic tank capacity (hydraulic drive)	3.8 gal	14.2L	3.8 gal	14.2L

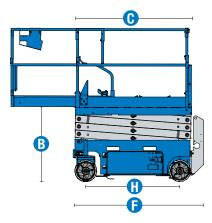
Weight(3) and Floor Loading(4)

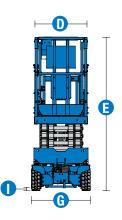
Weight	3,209 lb	1,456 kg	2,929 lb	1,329 kg
Weight max. (adding all possible options)	3,354 lb	1,521 kg	3,205 lb	1,454 kg
Tire load max.	1,460 lb	662 kg	1,435 lb	651 kg
Tire contact pressure	162 psi	1,118 kPa	159 psi	1,099 kPa
Occupied floor pressure	284 psf	13.6 kPa	244 psf	11.69 kPa

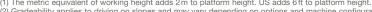
Sound and Vibration Levels

Sound Pressure level (ground workstation)	< 70	dBA	< 70	dBA
Sound Pressure level (platform workstation)	< 70	dBA	< 70	dBA
Vibrations	< 8 ft 2 in/s ²	$< 2.5 \text{m/s}^2$	$< 8 \text{ ft } 2 \text{ in/s}^2$	$< 2.5 \text{m/s}^2$









The metric equivalent of working height adds 2m to platform height. US adds 6ft to platform height.
Gradeability applies to driving on slopes and may vary depending on options and machine configurations. See operator's manual for details regarding slope ratings.
Weight refers to standard configuration and may vary depending on options and/or country standards.
Floor loading information is approximate and may vary depending on options and machine configurations. It should be used only with adequate safety factors.





Electric Slab Scissor Lifts CE, UKCA

GS[™]-1930 & GS-1932

SKU: Standard Model

• **GS1930E1CE0001:** GS-1930, E-Drive, 110V

• GS1930E1CE0002: GS-1930, E-Drive, 220V

Standard FLA flooded lead acid batteries AGM Maintenance-free batteries

Rear recessed charger receptacle Folding rails, Half-height swing gate Slide out extension deck Power to platform, no RCBO Power to platform with RCBO Air line to platform Automotive-style horn

GS193001CE0002: GS-1930, Hydraulic drive, 110V

• **GS193001CE0001:** GS-1930, Hydraulic drive, 220V

* Build to Order

Option availability

Lithium-Ion battery

AC power to platform Descent, tilt and motion alarm Diamond plate platform deck Dual LED flashing beacons

Lanyard attachment points Platform control guard (PCON) Platform load sense system Proportional drive and lift SmartLink dual zone control system

Lift Connect Telematics

Dual wheel multi-disc brakes Electric brake release (E-Drive) Manual brake release (Hydraulic Drive)

Pothole protection Side and rear fork pockets Solid non-marking tires Tech Pro Link connector Tie-down and lifting points

Lift Connect with Access Manager upgrade Eco32 biodegradable hydraulic oil Lift Guard White Noise Alarm Lift Tools Spill Guard (E-Drive) Auxiliary platform lowering Driveable at full height

Dual front wheel sealed AC electric drive motors (E-Drive)

On board diagnostic system with battery charge indicator

Electric horn

SKU: Standard Model

• GS1932E1CE0001: GS-1932, E-Drive, 110V

• GS1932E1CE0004: GS-1932, E-Drive, 220V

• **GS193201CE0002:** GS-1932, Hydraulic drive, 110V

• GS193201CE0001: GS-1932, Hydraulic drive, 220V

S	Standard
S+	Standard +
■ Bt0	Build to Order
~	Standard Features
0	Options







Indoor & Outdoor Use Side Forklift Pockets

Optional E-Drive



レンレン レレレレレレ

Genie Genuine Accessories(1)

- Lift Tools Productivity Tools
- Lift Connect Telematics
- Tech Pro Link Handheld Device

(1) More accessories available from Genie Genuine Parts.

Product specifications are subject to change without notice or obligation. Photographs and/or drawings herein are for illustrative purposes only. Refer to the appropriate Operator's Manual for instructions on proper equipment use. Failure to follow instructions in the Operator's Manual may result in serious injury or death. The only warranty applicable to our equipment is the standard written warranty applicable to the particular product and sale and we make no other warranty, express or implied. Products and services listed may be trademarks, service marks or trade names of Terex Corporation and/or their subsidiaries in the USA and many other countries. Terex, Genie, Quality By Design, Xtra Capacity, Lift Power, Lift Guard, Lift Tools, Lift Connect and Tech Pro Link are registered trademarks of Terex Corporation or its subsidiaries.



WWW.HDW-INTL.COM

