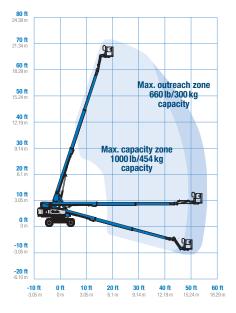
enie[®] S[®]-65 XC[™] & S-65 TraX[™]

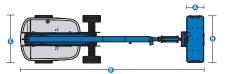
Specifications

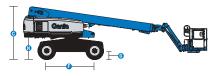
Models	S-65 XC & S-65 TraX		
Measurements	US	Metric	
Working height max. ⁽¹⁾	71 ft	21.81 m	
Platform height max.	65 ft	19.81 m	
Horizontal reach max.	54 ft 2 in	16.51 m	
Below ground reach	8 ft 8 in	2.65 m	
A Platform length (8 ft/6 ft)	3 ft/2 ft 6 in	0.91 m/0.76 m	
B Platform width (8 ft/6 ft)	8 ft/6 ft	2.44 m/1.83 m	
Height - stowed (tires)	9 ft 3 in	2.81 m	
 Height - stowed (TraX) 	9 ft 3 in	2.81 m	
Length - stowed (tires)	32 ft	9.76 m	
Length - stowed (TraX)	32 ft	9.76 m	
Length - storage/transport (jib tucked under)	25 ft 7 in	7.80 m	
Width (tires)	8 ft 2 in	2.49 m	
Width (TraX)	8 ft 6 in	2.58 m	
Wheelbase	8 ft 2 in	2.49 m	
G Ground clearance - center (tires)	16.3 in	0.41 m	
G Ground clearance - center (TraX)	16.3 in	0.41 m	
Height under counterweight	3 ft 10 in	1.17 m	

Productivity Lift capacity max. - unrestricted 660 lb 300 kg 454 kg Lift capacity max. - restricted 1,000 lb Number of Platform Occupants (restricted/unrestricted) 3/2 Platform rotation 160° 1.52 m Jib length 5ft Vertical jib rotation (up/down) 133 Turntable rotation 360 Turntable tailswing 4 ft 7.5 in 1.41 m 4.8 km/h Drive speed - stowed (tires) 3.0 mph Drive speed - stowed (TraX) 3.7 km/h 2.3 mph Drive speed - raised (tires) 1 ft/s 0.3 m/s 0.7 ft/s Drive speed - raised (TraX) 0.2 m/s Gradeability - stowed(2) 45% Tilt sensor activation (front to back/side to side) 7°/5 Turning radius - inside/outside (tires) 7 ft 9 in/18 ft 2 in 2.40 m/5.50 m Turning radius - inside/outside (TraX) 11 ft 5 in/21 ft 4 in 3.48 m/6.50 m

Range of motion S-65 XC/S-65 TraX







Power

Track system - 4 points

Tires

Power	Diesel		
Hydraulic tank capacity	40 gal	151 L	
Fuel tank capacity	35 gal	132L	

355/55D625

TraX

Weight⁽³⁾ and Floor Loading⁽⁴⁾

Weight (tires)	25,160 lb	11,412 kg
Weight (TraX)	29,000 lb	13,154 kg
Tire contact pressure	90 psi	620 kPa
Track contact pressure	25 psi	170 kPa
Occupied floor pressure (tires)	304 psf	14.55 kPa
Occupied floor pressure (TraX)	285 psf	13.66 kPa

Sound and Vibration Levels

Sound Pressure level (ground workstation)	83 dBA
Sound Pressure level (platform workstation)	79 dBA
Vibrations	$< 2.5 \text{m/s}^2$

(1) The metric equivalent of working height adds 2m to platform height. The imperial equivalent adds 6ft to (2) Gradeability applies to driving on slopes and may vary depending on options and machine configurations.

See operator's manual for details regarding slope ratings. (3) Weight refers to standard configuration and may vary depending on options and/or country standards.

(4) Floor loading information is approximate and may vary depending on options and machine configurations.

It should be used only with adequate safety factors.





Genie[®] S[®]-65 XC[™] & S-65 TraX[™]

SKU: Standard Model

- S65XC001CV0051: S-65 XC, Stage IIIA, 220V, 4WD
- S65XC001CV0005: S-65 XC, 110V, 4WD
- S65XC001CV0004: S-65 XC, 220V, 4WD
- S65XC001CV0006: S-65 XC, 220V, 4WD, Control box covers

* Build to Order

Op	tion availability	S	S+	Bt0
	48 hp, 36 kW, Deutz D2011, Diesel, T4i/Stage IIIA			0
	49 hp, 36 kW, Deutz TD2.2L, Turbo Diesel, Stage V	./	V	
	60 hp, 45 kW, Deutz TD2.2L, Turbo Diesel, Stage V	•	V	
L	Cold weather package		0	0
Power	Diesel catalytic scrubber muffler (T4i/Stage IIIA/CN III)		U	
0	Positive air shutdown system			
	· · · · · · · · · · · · · · · · · · ·	v	V	
		v v	V	~
	In cylinder glow plug (diesel only)	v ./		~
F		v	V	
	6ft/1.83m dual-entry platform with side swing gate			0
		<u>~</u>	V	<i>V</i>
		~	V	V
	Power to platform with RCBO		0	0
	Dual axis joystick steering			\circ
		~	V	~
	Air line to platform			0
	Control box covers		0	0
	Lift Guard Full Mesh panels			0
3	Lift Guard Half Mesh panels			0
Platform	Light Package: drive and work lights			0
lat	Platform auxiliary top rail			0
L L	Lift Power 3kW AC Generator, 110V/50Hz			0
	Lift Power 3kW AC Generator, 220V/50Hz			0
		<u>~</u>	V	V
		~	V	V
		<u>~</u>	V	V
		 	V	<i>v</i>
		~	V	V
		<u>~</u>	V	V
	Proportional controls	~	V	V
	Self-leveling platform	~	V	V
	Lift Connect Telematics	~	V	V
	Lift Connect with Access Manager upgrade		0	0
	Eco32 biodegradable hydraulic oil			0
	Rough terrain, foam-filled tires	v	V	V
	Rough terrain, foam-filled, non-marking tires			0
	TraX quadra track drive system			0
	Deluxe hostile environment kit			0
S	Hostile environment kit			0
Chassis	Chassis tilt lift function cut-out		0	0
ha	Active oscillating axle	v	V	V
Ö		~	V	V
Descent, tilt and motion alarm Dual battery system Hour meter Hydraulic oil cooler Positive traction drive Tech Pro Link connector		~	V	V
		~	V	V
		~	V	V
	Hydraulic oil cooler	~	V	V
		~	V	V
	Tech Pro Link connector	~	V	V
	Wheel motors 2 speed	~	V	V

SKU: Standard Model

- S65XC001CV0008: S-65 XC, 110V, Lift Power 3kW, 4WD
- S65XC001CV0007: S-65 XC, 220V, Lift Power 3kW, 4WD





Genie Genuine Accessories⁽¹⁾

- Lift Tools Productivity Tools
- Lift Connect Telematics
- Tech Pro Link Handheld Device

(1) More accessories available from Genie Genuine Parts.

Product specifications are subject to change without notice or obligation. Photographs and/or drawings herein are for illustrative purposes only. Refer to the appropriate Operator's Manual for instructions on proper equipment use. Failure to follow instructions in the Operator's Manual may result in serious injury or death. The only warranty applicable to our equipment is the standard written warranty applicable to the particular product and sale and we make no other warranty, express or implied. Products and services listed may be trademarks, service marks or trade names of Terex Corporation and/or their subsidiaries in the USA and many other countries. Terex, Genie, Quality By Design, Xtra Capacity, Lift Power, Lift Guard, Lift Tools, Lift Connect and Tech Pro Link are registered trademarks of Terex Corporation or its subsidiaries. 06/23

GEN0053



HDW

Positive air shutdown system for Stage V only



Authorise