Articulated Boom Lifts CE, UKCA

Genie® Z®-45 XC™

Specifications

Models	Z-45 XC	
Measurements	US	Metric
Working height max. ⁽¹⁾	51 ft 6 in	15.86 m
Platform height max.	45 ft 6 in	13.86 m
Horizontal reach max.	24 ft 9 in	7.55 m
Up and over clearance max.	24 ft 5 in	7.44 m
Platform length	2ft 6in	0.76 m
B Platform width	6ft	1.83 m
• Height - stowed	7 ft 4 in	2.25 m
D Length - stowed	21 ft 10 in	6.65 m
Width	7 ft 6 in	2.29 m
• Wheelbase	6ft 8in	2.03 m
G Ground clearance - center	14.8 in	0.37 m

Productivity

rioudctivity		
Lift capacity max unrestricted	660 lb	300 kg
Lift capacity max restricted	1,000 lb	454 kg
Platform rotation	160°	
Jib length	5ft	1.52 m
Vertical jib rotation	133°	
Turntable rotation	355°	
Turntable tailswing	0 in	0 cm
Drive speed - stowed ⁽²⁾	4.5 mph	7.24 km/h
Drive speed - raised	0.61 mph	0.98 km/h
Gradeability - stowed ⁽²⁾	45 %	
Tilt sensor activation (front to back/side to side)	4.5°/4.5°	
Turning radius - inside/outside	5 ft 6 in/14 ft 9 in	1.68 m/4.50 m
Tires (foam-filled)	315/55 D20	

Power

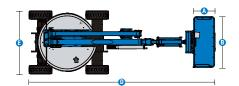
Power	Diesel		
Auxiliary power unit	12V DC		
Hydraulic tank capacity	22 gal	83 L	
Fuel tank capacity	17 gal	64 L	

Weight(3) and Floor Loading(4)

Weight	16,360 lb	7,421 kg
Tire contact pressure	80 psi	552 kPa
Occupied floor pressure (tires)	231 psf	11.08 kPa

Sound and Vibration Levels

Sound Pressure level (ground workstation)	87 dB	A
Sound Pressure level (platform workstation)	82 dBA	
Vibrations	8 ft 2 in/s ²	2.5 m/s ²



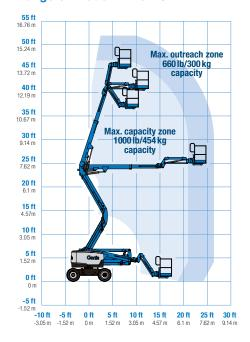


(1) The metric equivalent of working height adds 2m to platform height. The imperial equivalent adds 6ft to

HDW



Range of motion Z-45 XC



platform height.
(2) Gradeability applies to driving on slopes and may vary depending on options and machine configurations.

⁽a) Gradeability applies to utiliting of isolees and may vary depending on options and machine configurations. See operator's manual for details regarding slope ratings.

(3) Weight refers to standard configuration and may vary depending on options and/or country standards.

(4) Floor loading information is approximate and may vary depending on options and machine configurations. It should be used only with adequate safety factors.

Articulated Boom Lifts CE, UKCA

Genie® Z®-45 XC™

SKU: Standard Model

• Z45XC001Cl0034: Z-45 XC, Stage IIIA, 220V, 4WD

• **Z45XC001CV0002:** Z-45 XC, 110V, 4WD

• **Z45XC001CV0003:** Z-45 XC, 220V, 4WD

* Build to Order

SKU: Standard Model

- Z45XC001CV0032: Z-45 XC, 220V, Control box covers, 4WD
- **Z45XC001CV0004:** Z-45 XC, 110V, Lift Power 3kW 4WD
- Z45XC001CV0033: Z-45 XC, 220V, Lift Power 3kW 4WD

S Standard S+ Standard + Bt0 **Build to Order** Standard Features 0 **Options**







Xtra Capacity

Rugged Terrainability Zero-Load Calibration




Genie Genuine Accessories(1)

- Lift Tools Productivity Tools
- Lift Connect Telematics
- Tech Pro Link Handheld Device

(1) More accessories available from Genie Genuine Parts.

Product specifications are subject to change without notice or obligation. Photographs and/or drawings herein are for illustrative purposes only. Refer to the appropriate Operator's Manual for instructions on proper equipment use. Failure to follow instructions in the Operator's Manual may result in serious injury or death. The only warranty applicable to our equipment is the standard written warranty applicable to the particular product and sale and we make no other warranty, express or implied. Products and services listed may be trademarks, service marks or trade names of Terex Corporation and/or their subsidiaries in the USA and many other countries. Terex, Genie, Quality By Design, Xtra Capacity, Lift Power, Lift Guard, Lift Tools, Lift Connect and Tech Pro Link are registered trademarks of Terex Corporation or its subsidiaries.



Positive air shutdown Stage V engines only Engine gauge package standard on Stage IIIA engine



HDW/

