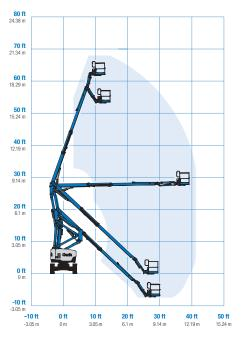
Genie® Z®-62/40 & Z-62/40 TraX™

Specifications

Models	Z-62/40 & Z-62/40 TraX	
Measurements	US	Metric
Working height max. ⁽¹⁾	67 ft 11 in	20.87 m
Platform height max.	61 ft 11 in	18.87 m
Horizontal reach max.	40 ft 9 in	12.42 m
Below ground reach	8 ft 1 in	2.46 m
Up and over clearance max.	25 ft 7 in	7.8 m
A Platform length (8 ft/6 ft)	3 ft/2 ft 6 in	0.91 m/0.76 m
B Platform width (8 ft/6 ft)	8 ft/6 ft	2.44 m/1.83 m
🕑 Height - stowed (tires)	8 ft 4 in	2.54 m
🕑 Height - stowed (TraX)	8 ft 6 in	2.59 m
• Height storage/transport height (jib tucked under - Tires/TraX)	9ft 6in/9ft 8in	2.90 m/2.95 m
Length - stowed (tires)	31 ft	9.45 m
Length - stowed (TraX)	32 ft	9.75 m
Length - storage/transport (jib tucked under - Tires/TraX)	24 ft 5 in/25 ft 5 in	7.44 m/7.75 m
🕒 Width	8 ft 2 in	2.49 m
🕒 Width (TraX)	8 ft 6 in	2.58 m
C Wheelbase	8 ft 2 in	2.49 m
G Ground clearance - center (tires)	1 ft 3 in	0.41 m
G Ground clearance - center (TraX)	1 ft 5 in	0.43 m
Draduativity		
Productivity Lift capacity max - unrestricted	500 lb	227 kg

Range of motion Z-62/40 & Z-62/40 TraX



500 lb	227 kg
180°	
5ft	1.52 m
135°	
360°	
zero	
3.0 mph	4.8 km/h
2.3 mph	3.7 km/h
0.68 mph	1.1 km/h
0.68 mph	1.1 km/h
30 %	
4.5°/4.5°	
9ft 2in/18ft 9in	2.80 m/5.71 m
11 ft 5 in/21 ft 4 in	3.48 m/6.50 m
355/55 D625	
	180 5 ft 133 360 zer 3.0 mph 2.3 mph 0.68 mph 0.68 mph 30 4.5°/ 9 ft 2 in/18 ft 9 in 11 ft 5 in/21 ft 4 in

Power

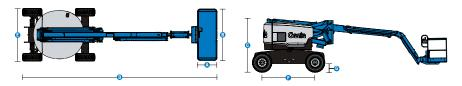
Power	Dies	Diesel		
Auxiliary power unit	12V	12V DC		
Hydraulic tank capacity	35 gal	132 L		
Fuel tank capacity	35 gal	132 L		

Weight⁽³⁾ and Floor Loading⁽⁴⁾

Weight, 2WS	22,185 lb	10,063 kg
Weight (TraX)	22,690 lb	10,292 kg
Tire contact pressure	11 psi	75.8 kPa
Occupied floor pressure (tires)	247 psf	11.83 kPa

Sound and Vibration Levels

Sound Pressure level (ground workstation)	84 dB	84 dBA	
Sound Pressure level (platform workstation)	75 dB	75 dBA	
Vibrations	8 ft 2 in/s ²	2.5 m/s ²	



(1) The metric equivalent of working height adds 2m to platform height. The imperial equivalent adds 6ft to platform height. (2) Gradeability applies to driving on slopes and may vary depending on options and machine configurations.

(a) Gradeability applies to driving on sobes and may vary depending on options and machine configurations. See operator's manual for details regarding slope ratings.
(3) Weight refers to standard configuration and may vary depending on options and/or country standards.
(4) Floor loading information is approximate and may vary depending on options and machine configurations. It should be used only with adequate safety factors.





Genie[®] Z[®]-62/40 & Z-62/40 TraX[™]

SKU: Standard Model

Drive enable system

Lift Tools Work Tray Platform load sense system

Proportional controls

Self-leveling platform

Lift Connect Telematics

2 wheel steering

4 wheel steering

Hour meter

2 speed wheel motors

Active oscillating axle

Hydraulic oil cooler

Rough terrain, foam-filled tires

TraX quadra track drive system

Chassis tilt lift function cut-out

Chassis tilt drive function cut-out

Dual parallelogram lift linkage

Lift Connect with Access Manager upgrade Eco32 biodegradable hydraulic oil

Rough terrain, foam-filled, non-marking tires

Positive air shutdown Stage V engines only Engine gauge package standard on Stage IIIA engine

Travel alarm package: flashing beacons, descent, travel and tilt alarms

Lift Guard Contact Alarm

Horn

Chassis

- Z6200001CV0008: Z-62/40, Stage IIIA, 220V, 4WD
- **Z6200001CV0006:** Z-62/40, 110V, 4WD
- Z6200001CV0007: Z-62/40, 220V, 4WD

* Build to Order Option availability 48 hp, 35.8 kW, Deutz D2011, Diesel, T4i/Stage IIIA 49 hp, 36 kW, Deutz TD2.2L, Turbo Diesel, Stage V 60 hp, 45 kW, Deutz TD2.2L, Turbo Diesel, Stage V (TraX Cold weather package Power Diesel air intake pre-cleaner Diesel catalytic scrubber muffler (T4i/Stage IIIA) Engine gauge package Positive air shutdown system Auto engine fault shutdown 6ft/1.83m dual-entry platform with side swing gate 8ft/2.44m tri-entry platform with side swing gate Power to platform, no RCBO Power to platform with RCBO Air line to platform Control box covers Lift Guard Full Mesh panels Lift Guard Half Mesh panels Light Package: drive and work lights Platform auxiliary top rail Platform Platform level cutout 3kW AC Generator, 110V/50Hz 3kW AC Generator, 220V/50Hz 5ft/1.52m Jib AC Power cord to platform V

SKU: Standard Model

~

く く

V

V

V

V

~

V


~

~

~

V

- Z6200001CV0005: Z-62/40, 110V, 3kW AC Generator, 4WD
- **Z6200001CV0024:** Z-62/40, 220V, 3kW AC Generator, 4WD
- Z6200001AF0004: Z-62/40 TraX 60 hp, Deutz Turbo Diesel





Genie Genuine Accessories⁽¹⁾

- Lift Tools Productivity Tools
- Lift Connect Telematics

06/23

• Tech Pro Link Handheld Device

(1) More accessories available from Genie Genuine Parts.

Product specifications are subject to change without notice or obligation. Photographs and/or drawings herein are for illustrative purposes only. Refer to the appropriate Operator's Manual for instructions on proper equipment use. Failure to follow instructions in the Operator's Manual may result in serious injury or death. The only warranty applicable to our equipment is the standard written warranty applicable to the particular product and sale and we make no other warranty, express or implied. Products and services listed may be trademarks, service marks or trade names of Terex Corporation and/or their subsidiaries in the USA and many other countries. Terex, Genie, Quality By Design, Xtra Capacity, Lift Power, Lift Guard, Lift Tools, Lift Connect and Tech Pro Link are registered trademarks of Terex Corporation or its subsidiaries.

GEN0731





